## VT AJ Bell Moderately Adventurous Q2 2021 Report



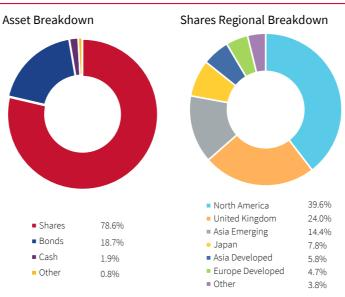
## Commentary

Despite a delay to the lifting of lockdown restrictions in the UK, financial markets continued their upward path in O2. Investor optimism wasn't dampened by the rise in COVID-19 cases, or the stilllooming spectre of inflation.

This had the effect of pushing money away from traditionally safe bonds and into shares. Across both developed and emerging markets, share prices once again improved - continuing the nowfamiliar story of stock markets rising despite lockdown and other business interruptions.

Inflation fears led to bonds performing poorly at the start of the year. However, Q2 saw a slight uptick in bond prices thanks to more stability about future inflation expectations. Turning to currency, the pound sterling was relatively flat compared to other currencies this quarter, but has still appreciated strongly against the US dollar and Euro over the last 12 months.

In the Moderately Adventurous fund, we hold a diversified range of shares and bonds, covering both domestic and international markets. This helped the fund return 4.7% this quarter, contributing to a 12month total return of 16.4%.

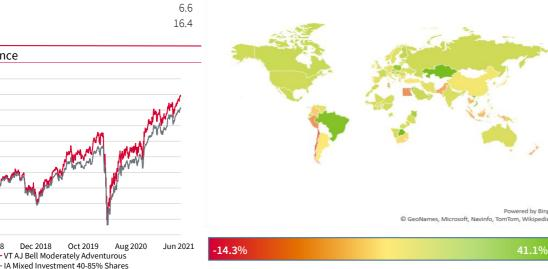


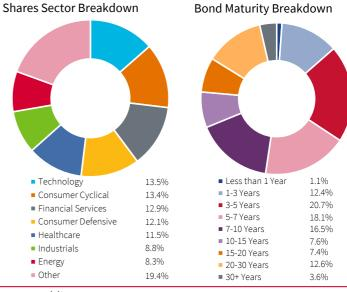
## Q2 2021 Stock Market Performance (in GBP)

Last quarter	4.7
Year to Date	6.6
1 Year	16.4

Dec 2018

Oct 2019





## Top 10 Holdings

	Weight (%)
Lyxor Morningstar UK ETF	17.9
Vanguard S&P 500 ETF	13.0
HSBC MSCI Emerging Markets ETF	10.0
Invesco GBP Corporate Bond ETF	7.0
Lyxor Core MSCI Japan ETF	6.0
JPMorgan Global High Yield Corporate Bond Multi-Factor ETF	5.0
iShares Overseas Corporate Bond Index Fund	4.0
iShares S&P 500 Information Technology Sector ETF	3.0
iShares S&P 500 Consumer Discretionary Sector ETF	3.0
Xtrackers MSCI US Health Care ETF	3.0
Fund Snapshot	
ISIN	GB00BYW8VL77

IA Sector	Mixed Investm	ent 40-85% Shares
Inception Date		18/04/2017
Ongoing Charge		0.31%
Fund Size (£m)		198.86
12 Month Yield (Reinvested)		1.60%

The value of investments can go down as well as up and you may get back less than you originally invested. We don't offer advice, so it's important that you understand the risks, if you're unsure please consult a suitably qualified financial adviser. Past performance is not a guide to future performance and some investments need to be held for the long term.

41.1%

Source: Morningstar Direct

Trailing Returns (%)

Historic Performance

40% 35% 30% 25%

Total Return 12% 10%

5% 004

-5%

-10%

Apr 2017

Feb 2018