## VT AJ Bell Cautious Q2 2022 Report



## Commentary

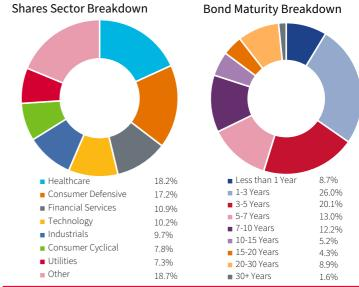
Following the Russian invasion of Ukraine and the western sanctions placed on the former, supply chains continued to be strained in Q2. This prolonged a problem first seen in the aftermath of COVID-19, when sourcing goods from around the world became more difficult than historically. This is at least some of the reason why we're seeing higher inflation than we're used to. In a higher inflation world, we would probably see greater reluctance to support the markets from central banks.

For capital markets, the effect has been weakness and volatility in both equity and bond markets. During the quarter both broadly fell, with particularly poor performance in more expensive parts of the equity market and higher risk parts of the bond market. During the quarter, the fund returned -3.75%, and is now down -3.59% over the last twelve months. While disappointing in an absolute sense, both figures represent considerable outperformance

against the IA Mixed Investment 0-35% Shares sector, demonstrating

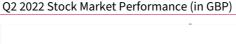
the difficult conditions of investment markets this year.

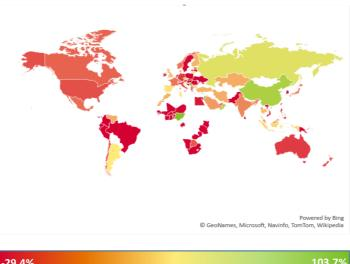
## Asset Breakdown Shares Regional Breakdown North America 46.8% United Kingdom 19.6% Shares 28.9% Japan 13.8% ■ Bonds 59.8% Asia Emerging 9.6% Cash Asia Developed 10.0% 4 9% Africa Other 2.0% 1.3% Other 3.2%



## Trailing Returns (%) Last quarter -3.8 Year to Date -6.1 -3.6 1 Year







-29.4%	103.7%

T	10	11.1	Latter and	
lop	10	но	ldings	

	Weight (%)
iShares Global Aggregate Bond ETF	12.1
Invesco GBP Corporate Bond ETF	11.0
JPMorgan Global High Yield Corporate Bond Multi-Factor ETF	7.9
iShares Ultrashort GBP Corporate Bond ESG ETF	6.0
Lyxor Morningstar UK ETF	6.0
Insight Liquidity Fund	5.7
HSBC MSCI Emerging Markets ETF	5.0
Vanguard S&P 500 ETF	5.0
United Kingdom of Great Britain and Northern Ireland 0.00625%	3.9
Lyxor Core MSCI Japan ETF	3.9

runa shapshot		
	ISIN	GB00BYW8RV97
	IA Sector	IA Mixed Investment 0-35% Shares
	Inception Date	18/04/2017
	Ongoing Charge	0.31%
	Fund Size (£m)	54.96
	12 Month Yield (Reinvested)	1.55%



The value of investments can go down as well as up and you may get back less than you originally invested. We don't offer advice, so it's important that you understand the risks, if you're unsure please consult a suitably qualified financial adviser. Past performance is not a guide to future performance and some investments need to be held for the long term. Totals may not sum to 100% due to rounding.